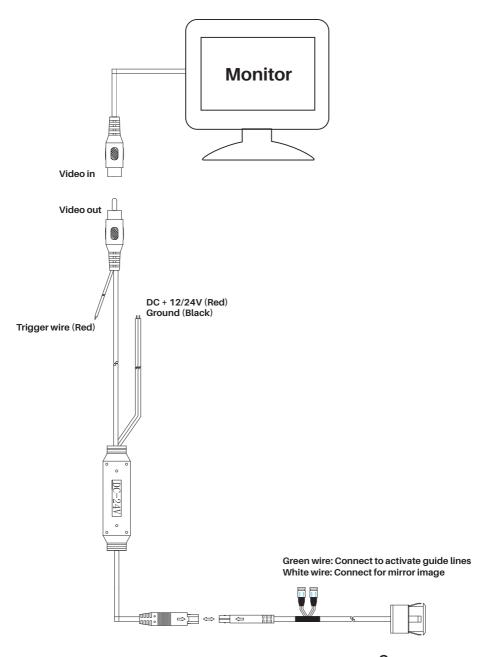


FUJI SERIES 12/24V Dual Mount Camera



WIRING DIAGRAM



Camera

CAMERA INSTALLATION

Bracket Mounting Installation: Please fix the camera on the top of boot back lid or license plate. The offered screws are need to fix the camera direction.

Flush Mounting Installation: Please drill hole on the car. The hole size must be as same as the size of the camera.

Guidelines: Default is On. Remove joiner off green wires to turn off guidlines.

1/3" CMOS

640(H) x 480(V)

Selectable On/Off

All Monitors with RCA Input

Selectable Mirror/Non-Mirror

16.5W x 16.5H x 23D mm (Excluding Bracket)

480 TV Lines

Full Glass

0.2 Lux

-20 to 70° C

<1W 20-90mA

IP67

No

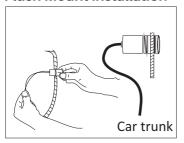
120° 100°

PAL

Image Orientation: Default is mirror image. Remove joiner off white wires for normal image.

BRACKET MOUNTING OPTIONS

Flush Mount Installation



SPECIFICATIONS

Image Device:Diagonal Viewing Angle:Horizontal Viewing Angle:

Signal System:
 Effective Pixels:

Resolution:
 Compatibility:

Lens:Orientation:

Orientation:
 Guidelines:

Light Sensitivity:Ingress Protection:

Integrated Microphone:Operating Temp:

Operating Temp:Power Consumption:

Dimensions (Excl. Bracket):Connection:

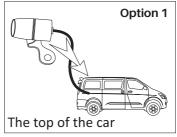
Connection: Mini 4-Pin / Terminated RCA (M)
 Lead: 6M

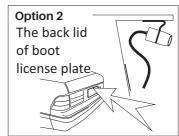
- Lead: 6M - Power Supply: 9-32V DC - Power Consumption: <1W - Max Current: <90mA

INCLUDES

- · Dual Mounting Heads (Butterfly and Bumper Fit)
- · Installation Hardware
- · Metal Hole Saw for Bumper Fit Installation
- 6m Video Cable, Mini 4-Pin terminated RCA (M)

Butterfly Mount Installation





WARRANTY

Congratulations on your purchase of a quality Mobile Safety System! You're joining thousands of satisfied customers who enjoy & experience the benefits of the products we distribute. In the unlikely event that some technical difficulty arises with your purchase, be assured that we are most anxious to see that the problem is quickly rectified to your satisfaction. Please familiarise yourself with the following simple conditions of our warranty. This warranty covers faults through component failure or failure of the product to operate in accordance with published specifications. Product failure as a result of unreasonable environmental conditions, accident, misuse, improper installation, unauthorised repair, vehicle electrical or wiring faults or neglect etc, will not be covered by this warranty. Removal and installation costs, if any, would be paid by the owner as well as any freight or postage costs of transporting the product to AUTOBACS AUSTRALIA PTY LTD and shall not be liable or responsible for any loss of use of this product or any form of consequential loss.

CONSUMER WARRANTY

This product is warranted by AUTOBACS AUSTRALIA PTY LTD to be free from defects in materials and workmanship under **NORMAL USE** for a period of **THIRTY SIX MONTHS** from the date of purchase.

WITHIN 30 DAYS OF PURCHASE DATE:

Please return the unit for replacement to our National Service Centre or the Retailer from where you made the purchase. All accessories must be included. Proof of purchase date **must** accompany the products.

AFTER 30 DAYS OF PURCHASE DATE:

Warranty repair and service is carried out by our National Service Centre. Repair and service will be carried out at no cost to the owner if proof of ownership and the date of purchase can be verified to the satisfaction of the authorised centre concerned with this repair. This proof should take the form of either:

- a) The warranty card accompanying this product, stamped and dated by the dealer.
- b) A Tax Invoice or Receipt showing full details of original vendor, purchaser, model number and serial number.

COMMERCIAL WARRANTY

A product used in or associated with a commercial application will carry a limited TWELVE MONTHS warranty. An abnormal commercial application is one where usage, dust, vibration, heat/cold and other environmental conditions exist at an extreme level.

Our goods come with guarantees that cannot be excluded under the Australian Consumer Law. You are entitled to a replacement or refund for a major failure and for compensation for any other reasonably foreseeable loss or damage. You are also entitled to have the goods repaired or replaced if the goods fail to be of acceptable quality and the failure does not amount to a major failure.

Purchaser's Name:	_
Purchaser's Address:	
Model Number:	Serial Number:
Dealer Name:	Date of Purchase: / /
Dealer Address:	
Invoice/Sales Docket no:	
General Hints: To expedite service and prompt return of the equipment, please:	
a) Clearly describe the fault in detail c) Include your return address	b) Safely and securely pack the unit for transport d) Provide proof of purchase date as outlined above

National Service Contacts: AUTOBACS AUSTRALIA PTY LTD

Telephone: 1300 288 029 Fax: (02) 9636 1204 email: services@audioxtra.com.au

